# NIKING

# **TECHNICAL DATA**

# MICROFAST® QUICK RESPONSE EXTENDED COVERAGE HSW SPRINKLER VK606

# The Viking Corporation, 210 N Industrial Park Drive, Hastings MI 49058

Telephone: 269-945-9501 Technical Services: 877-384-5464 Fax: 269-818-1680 Email: techsvcs@vikingcorp.com

#### 1. DESCRIPTION

Viking Microfast<sup>®</sup> Quick Response Extended Coverage Horizontal Sidewall Sprinkler VK606 is a thermosensitive spray sprinkler available in several different finishes and temperature ratings to meet varying design requirements. The small glass bulb operating element and special deflector combine speed of operation and area of coverage to meet quick response extended coverage standards.

The special Polyester and Teflon $^{\ensuremath{\$}}$  coatings can be used in decorative applications where colors are desired.

### 2. LISTINGS AND APPROVALS

cULus Listed: Category VNIV

FM Approved: Class 2022

NYC Approval: City of New York Board of Standards and Appeals, Calendar No. 219-76-SA

Refer to Approval Chart 1 and Design Criteria on page 82c for cULus Listing requirements, and refer to Approval Chart 2 and Design Criteria on page 82d for FM Approval requirements that must be followed.

## 3. TECHNICAL DATA

## Specifications:

Available since 1996.

Minimum Operating Pressure: Refer to the Approval Chart.
Maximum Working Pressure: 175 psi (12 bar). Factory tested hydrostatically to 500 psi (34.5 bar).
Testing: U.S.A. Patent No. 4,831,870
Thread size: 3/4" (20 mm) NPT

Viking Technical Data may be found on The Viking Corporation's Web site at http://www.vikinggroupinc.com. The Web site may include a more recent edition of this Technical Data Page.

For Light Hazard Occupancies Only

\*Metric K-factor measurement shown is when pressure is measured in Bar. When pressure is measured in kPa, divide the metric K-factor shown by 10.0. Glass-bulb fluid temperature rated to -65 °F (-55 °C)

Overall Length: 3-1/8" (80 mm)

Nominal K-Factor: 8.0 U.S. (115.2 metric\*)

#### Material Standards:

Sprinkler Frame: Brass UNS-C84400 Deflector: Phosphor Bronze UNS-C51000 Bulb: Glass, nominal 3 mm diameter Pip Cap: Brass UNS-C31400 or UNS-C31600 Compression Screw: Brass UNS-C36000 Belleville Spring Sealing Assembly: Nickel Alloy, coated on both sides with Teflon Tape For Teflon® Coated Sprinklers: Belleville Spring-Exposed, Screw-Nickel Plated, Pip Cap-Teflon® Coated For Polyester Coated Sprinklers: Belleville Spring-Exposed

#### Ordering Information: (Also refer to the current Viking price list.)

Order Sprinkler VK606 by first adding the appropriate suffix for the sprinkler finish and then the appropriate suffix for the temperature rating to the sprinkler base part number.

Finish Suffix: Brass = A, Chrome-Enloy<sup>®</sup> = F, White Polyester = M-/W, Black Polyester = M-/B, and Black Teflon = N Temperature Suffix (°F/°C): 135°/57° = A, 155°/68° = B, 175°/79° = D

For example, sprinkler VK606 with a Brass finish and a 155 °F/68 °C temperature rating = Part No. 13005AB.

Available Finishes And Temperature Ratings: Refer to Table 1.

Accessories: (Also refer to the "Sprinkler Accessories" section of the Viking data book.)



# MICROFAST® QUICK RESPONSE EXTENDED COVERAGE HSW SPRINKLER VK606

#### The Viking Corporation, 210 N Industrial Park Drive, Hastings MI 49058 Telephone: 269-945-9501 Technical Services: 877-384-5464 Fax: 269-818-1680 Email: techsvcs@vikingcorp.com

#### Sprinkler Wrenches:

- A. Standard Wrench: Part No. 10896W/B (available since 2000)
- B. Wrench for coated and/or recessed sprinklers: Part No. 13655W/B\*\* (available since 2006)
  - \*\*A <sup>1</sup>/<sub>2</sub>" ratchet is required (not available from Viking).

#### Sprinkler Cabinets:

- A. Six-head capacity: Part No. 01724A (available since 1971)
- B. Twelve-head capacity: Part No. 01725A (available since 1971)

#### 4. INSTALLATION

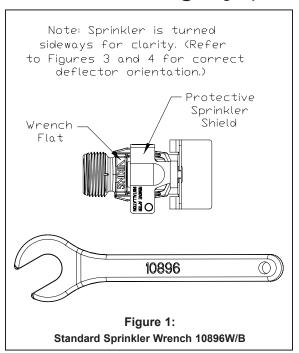
Refer to appropriate NFPA Installation Standards.

#### 5. OPERATION

During fire conditions, the heat-sensitive liquid in the glass bulb expands, causing the bulb to shatter, releasing the pip cap and sealing spring assembly. Water flowing through the sprinkler orifice strikes the sprinkler deflector, forming a uniform spray pattern to extinguish or control the fire.

#### 6. INSPECTIONS, TESTS AND MAINTENANCE

Refer to NFPA 25 for Inspection, Testing and Maintenance requirements.



## 7. AVAILABILITY

The Viking Model VK606 Sprinkler is available through a network of domestic and international distributors. See The Viking Corporation web site for the closest distributor or contact The Viking Corporation.

#### 8. GUARANTEE

For details of warranty, refer to Viking's current list price schedule or contact Viking directly.

TABLE 1: AVAILABLE SPRINKLER TEMPERATURE RATINGS AND FINISHES							
Sprinkler Temperature Classification	Sprinkler Nominal Temperature Rating <sup>1</sup>	Maximum Ambient Ceiling Temperature <sup>2</sup>	Bulb Color				
Ordinary	135 °F (57 °C)	100 °F (38 °C)	Orange				
Ordinary	155 °F (68 °C)	100 °F (38 °C)	Red				
Intermediate	175 °F (79 °C)	150 °F (65 °C)	Yellow				
Available Sprinkler Finishes: Brass, Chrome-Enloy <sup>®</sup> (patents pending), White Polyester <sup>3</sup> , Black Polyester <sup>3</sup> , and Black Teflon <sup>®3</sup>							
Footnotes							

<sup>1</sup> The sprinkler temperature rating is stamped on the deflector.

<sup>2</sup> Based on NFPA-13. Other limits may apply, depending on fire loading, sprinkler location, and other requirements of the Authority Having Jurisdiction. Refer to specific installation standards.

<sup>3</sup> The coatings indicated are applied to the exposed exterior surfaces only. For Teflon<sup>®</sup> coated open sprinklers only, the waterway is coated. Note that the spring is exposed on sprinklers with Teflon<sup>®</sup> and Polyester coatings.



# **MICROFAST® QUICK RESPONSE EXTENDED** COVERAGE HSW SPRINKLER VK606

#### The Viking Corporation, 210 N Industrial Park Drive, Hastings MI 49058 Telephone: 269-945-9501 Technical Services: 877-384-5464 Fax: 269-818-1680 Email: techsvcs@vikingcorp.com

Sprinkler Base Part Number <sup>1</sup>	NPT Th	read Size	Nominal K-Factor		Maximum Water	Overall Length	
	Inches	mm	U.S.	metric <sup>2</sup>	Working Pressure	Inches	mm
13005 3/4		20	8.0	115.2	175 psi (12 Bar)	3-1/8	80
			Apr	oroval Chart	1 (UL)		
			icrofast® QRE For Lig	C Horizontal Sidev ht Hazard Occupa	wall Sprinkler VK606	Temperat Finish A1X Cescutche	
						Listings and Approvals <sup>₄</sup>	
Maximum Areas of Coverage <sup>3</sup> (Width x Throw)		Minimum Water Supply Requirements <sup>3</sup>			Deflector-to-Ceiling Distance	(Refer also to Design Criteria below.)	
						cULus⁵	NYC <sup>6</sup>
16' x 16' (4.9 m x 4.	9 m)	26 gpm @ 10.6 psi (98.4 L/min @ 0.73 Bar)			4 to 12" (102 to 305 mm)	A1W	A1X
16' x 18' (4.9 m x 5.	5 m)	29 gpm @ 13.1 psi (109.8 L/min @ 0.90 Bar)			4 to 12" (102 to 305 mm)	A1W	A1X
16' x 20' (4.9 m x 6.	2 m)	32 gpm @ 16.0 psi (121.1 L/min @ 1.10 Bar)		4 to 12" (102 to 305 mm)	A1W	A1Y	
16' x 22' (4.9 m x 6.	7 m)	36 gpm @ 20.3 psi (136.3 L/min @ 1.4 Bar)			4 to 6" (102 to 152 mm)	A1W	See Footnote 7.
16' x 22' (4.9 m x 6.	7 m)	38 gpm @ 22.6 psi (143.8 L/min @ 1.56 Bar)			6 to 12" (152 to 305 mm)	A1W	See Footnote 7.
Approved Tempera Ratings - 135 °F (57 °C), 155 °I and 175 °F (79 °C)		Approved Finishes         Approved Escutcheons           1 - Brass, Chrome-Enloy®, White Polyester, Black Polyester, and Black Teflon®         W - Standard surface-mounted escutcheons or the Microfast® Model E-1 or E-2 Recessed Escutcheon, or the Model G-1 Adjustable Escutcheon.           X         - Standard surface-mounted escutcheons or the Microfast® Model F-1 Adjustable Escutcheon, or recessed with the Micromatic® Model F-1 Adjustable Escutcheon, or recessed with the Microfast® Model F-1 Adjustable Escutcheon, or recessed with the Micromatic® Model E-1 or E-2 Recessed Escutcheon           Y         - Standard surface-mounted escutcheons or the Microfast® Model F-1 Adjustable Escutcheon           Y         - Standard surface-mounted escutcheons or the Microfast® Model F-1 Adjustable Escutcheon					

Footnotes

Part number shown is the base part number. For complete part number, refer to current Viking price list schedule.
 Metric K-factor measurement shown is when pressure is measured in Bar. When pressure is measured in kPa, divide the metric K-factor shown by 10.0.
 For areas of coverage smaller than shown, use the "Minimum Water Supply Requirement" for the next larger area listed. Flows and pressures listed

are per sprinkler.

<sup>4</sup> This chart shows the listings and approvals available at the time of printing. Other approvals may be in process. Check with the manufacturer for any additional approvals.

<sup>5</sup> Listed by Underwriter's Laboratories, Inc. for use in the U.S. and Canada for Light-Hazard occupancies with smooth, flat, horizontal ceilings only. <sup>6</sup> Accepted for use, City of New York Board of Standards and Appeals, Calendar Number 219-76-SA for Light Hazard occupancies only.

<sup>7</sup> Meets New York City requirements, effective July 1, 2008.

NOTE: Horizontal sidewall sprinklers must be installed with deflectors located between 4" and 6" (102 mm and 152 mm) from walls. Exception: Horizontal sidewall sprinklers may be located less than 4" (102 mm) from the wall in which they are installed. Always install horizontal sidewall sprinklers with the top of the deflector aligned parallel with the ceiling or roof.

# **DESIGN CRITERIA - UL**

#### (Also refer to Approval Chart 1 above.)

#### **cULus Listing Requirements:**

Microfast® Extended Coverage Horizontal Sidewall Sprinkler VK606 is cULus Listed as a quick response sprinkler as indicated in Approval Chart 1 for installation in accordance with the latest edition of NFPA 13 for extended coverage sidewall spray sprinklers:

Limited to Light Hazard occupancies with smooth, flat, horizontal ceilings only.

- Refer to Approval Chart 1 for required deflector distance below the ceiling. Install with the leading edge of the deflector and sprinkler frame arms oriented parallel to the ceiling (see Figure 3). THE TOP SURFACE OF THE DEFLECTOR IS MARKED "TOP". The sprinkler must be oriented as shown in Figure 3.
- Minimum distance from end walls is 4 in. (102 mm).
- Maximum distance from the end wall shall be no more than one-half of the allowable distance between sprinklers. The distance shall be measured perpendicular to the wall.
- The sprinkler installation and obstruction rules contained in NFPA 13 for extended coverage sidewall spray sprinklers must be followed.

IMPORTANT: Always refer to Bulletin Form No. F\_091699 - Care and Handling of Sprinklers. Also refer to pages EC1-3 for general care, installation, and maintenance information. Viking sprinklers are to be installed in accordance with the latest edition of Viking technical data, the appropriate standards of NFPA, LPCB, APSAD, VdS or other similar organizations, and also with the provisions of governmental codes, ordinances, and standards, whenever applicable.



# MICROFAST® QUICK RESPONSE EXTENDED COVERAGE HSW SPRINKLER VK606

#### The Viking Corporation, 210 N Industrial Park Drive, Hastings MI 49058 Telephone: 269-945-9501 Technical Services: 877-384-5464 Fax: 269-818-1680 Email: techsvcs@vikingcorp.com

Approval Chart 2 (FM) Microfast <sup>®</sup> Quick Response Extended Coverage HSW Sprinkler VK606 Maximum 175 PSI (12 Bar) WWP								
Sprinkler Base Part Number <sup>1</sup> SIN	SIN	NPT Thread Size		Nominal K-Factor		Maximum Areas of Coverage <sup>3</sup>	Minimum Water Supply Requirements' (Refer also	FM Approvals⁴ (Refer also to Design
		Inches	mm	U.S.	metric <sup>2</sup>	(Width x Throw)	Flow/Pressure Criteri	Criteria below.)
13005	VK606	3/4	20	8.0	115.2	16' x 16' (4.9 m x 4.9 m)	32 gpm @ 16.0 psi (121.1 L/min @ 1.10 Bar)	A1Y, B1Z
13005	VK606	3/4	20	8.0	115.2	16' x 18' (4.9 m x 5.5 m)	36 gpm @ 20.3 psi (136.3 L/min @ 1.4 Bar)	A1Y, B1Z
13005	VK606	3/4	20	8.0	115.2	16' x 20' (4.9 m x 6.1 m)	40 gpm @ 25.0 psi (151.4 L/min @ 1.72 Bar)	A1Y, B1Z
13005	VK606	3/4	15	8.0	115.2	16' x 22' (4.9 m x 6.7 m)	44 gpm @ 30.3 psi (166.6 L/min @ 2.09 Bar)	A1Y, B1Z
13005	VK606	3/4	15	8.0	115.2	16' x 24' (4.9 m x 7.3 m)	48 gpm @ 36.0 psi (181.7 L/min @ 2.48 Bar)	A1Y, B1Z
Sprinkler Temperature RatingsApproved FinishesA - 135 °F (57 °C), 155 °F (68 °C) and 175°F (79 °C)1 - Brass, Chrome-Enloy®, Whit ester, and Black PolyesterB - 135 °F (57 °C), 155 °F (68 °C)				rass, Chr	ome-Enloy®, White Poly-	Approved Escutcheons           Y - Recessed with the Micromatic® Model E-1 or E-2 Recessed Escutcheon, or the Model G-1 Adjustable Escutcheon.           - Z - Standard surface-mounted escutcheons or the Microfast® Mode F-1 Adjustable Escutcheon, or recessed with the Micromatic® Model E-1 or E-2 Recessed Escutcheon, or the Model G-1 Adjustable Escutcheon.		

#### Footnotes

<sup>1</sup> Part number shown is the base part number. For complete part number, refer to current Viking price list schedule.

<sup>2</sup> Metric K-factor measurement shown is when pressure is measured in Bar. When pressure is measured in kPa, divide the metric K-factor shown by 10.0.

<sup>3</sup> This chart shows the FM Approvals available at the time of printing. Other approvals may be in process. Check with the manufacturer for any additional approvals.

<sup>4</sup> For areas of coverage smaller than shown, use the "Minimum Water Supply Requirement" for the next larger area listed. Flows and pressures listed are per sprinkler.

#### **DESIGN CRITERIA - FM**

(Also refer to Approval Chart 2 above.)

#### FM Approval Requirements:

Microfast<sup>®</sup> Quick Respone Extended Coverage Horizontal Sidewall Sprinkler VK606 is **FM Approved as a quick response sidewall Non-Storage** sprinkler as indicated in the FM Approval Guide. For specific application and installation requirements, reference the latest applicable FM Loss Prevention Data Sheets (including 2-0) and Technical Advisory Bulletins. FM Global Loss Prevention Data Sheets and Technical Advisory Bulletins contain guide-lines relating to, but not limited to: minimum water supply requirements, hydraulic design, ceiling slope and obstructions, minimum and maximum allow-able spacing, and deflector distance below the ceiling.

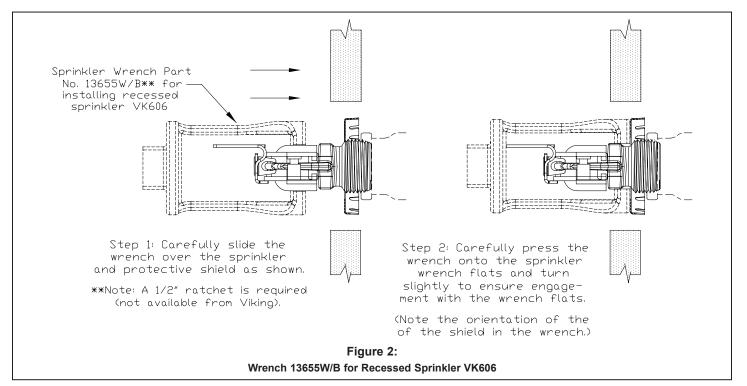
NOTE: The FM installation guidelines may differ from cULus and/or NFPA criteria.

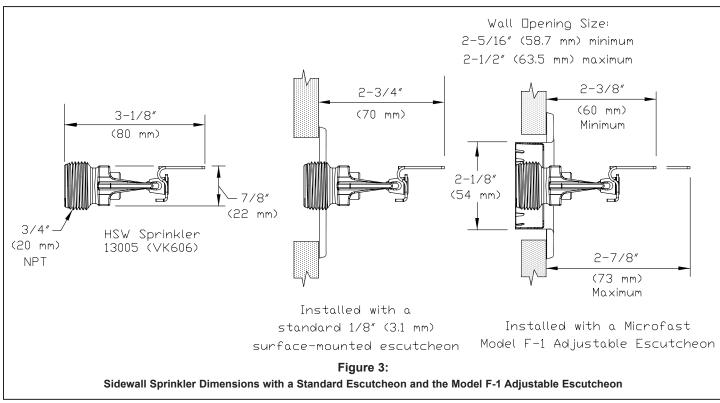
IMPORTANT: Always refer to Bulletin Form No. F\_091699 - Care and Handling of Sprinklers. Also refer to pages EC1-3 for general care, installation, and maintenance information. Viking sprinklers are to be installed in accordance with the latest edition of Viking technical data, the appropriate standards of NFPA, FM Global, LPCB, APSAD, VdS or other similar organizations, and also with the provisions of governmental codes, ordinances, and standards, whenever applicable.



# MICROFAST® QUICK RESPONSE EXTENDED COVERAGE HSW SPRINKLER VK606

#### The Viking Corporation, 210 N Industrial Park Drive, Hastings MI 49058 Telephone: 269-945-9501 Technical Services: 877-384-5464 Fax: 269-818-1680 Email: techsvcs@vikingcorp.com







# MICROFAST® QUICK RESPONSE EXTENDED COVERAGE HSW SPRINKLER VK606

The Viking Corporation, 210 N Industrial Park Drive, Hastings MI 49058 Telephone: 269-945-9501 Technical Services: 877-384-5464 Fax: 269-818-1680 Email: techsvcs@vikingcorp.com

