June 21, 2012 Sprinkler 47a



TECHNICAL DATA

QUICK RESPONSE FUSIBLE **ELEMENT UPRIGHT AND** PENDENT SPRINKLERS VK301 AND VK303

The Viking Corporation, 210 N Industrial Park Drive, Hastings MI 49058

Telephone: 269-945-9501 Technical Services: 877-384-5464 Fax: 269-818-1680 Email: techsycs@vikingcorp.com

1. DESCRIPTION

Viking Quick Response Fusible Element Upright and Pendent Sprinklers are small thermosensitive solder link spray sprinklers available with various finishes and temperature ratings to meet design requirements. The special Polyester coatings can be used in decorative applications where colors are desired.

2. LISTINGS AND APPROVALS

շ(Սլ)սs cULus Listed: Category VNIV

FM> FM Approved: Class 2020

Refer to Approval Chart 1 and Design Criteria on page 47d for cULus Listing requirements, and refer to Approval Chart 2 and Design Criteria on page 47e for FM Approval requirements that must be followed.



3. TECHNICAL DATA

Specifications:

Available since 2003.

Minimum Operating Pressure: 7 psi (0.5 bar)

Maximum Working Pressure: 175 psi (12 bar). Factory tested hydrostatically to 500 psi (34.5 bar)

Thread Size: Refer to the Approval Chart Nominal K-Factor: 5.6 U.S. (80.6 metric*)

* Metric K-factor measurement shown is when pressure is measured in Bar. When pressure is measured in kPa, divide the metric K-factor shown by 10.0.

Overall Length: 2-1/4" (58 mm)

Material Standards:

Frame Casting: Brass UNS-C84400

Deflector: Brass UNS-C23000, Phosphor Bronze UNS-C51000, or Copper UNS-C19500 for Sprinkler VK301. Phosphor Bronze UNS-C51000 or

Copper UNS-C19500 for Sprinkler VK303. Fusible Element Assembly: Nickel Alloy

Trigger and Support: Stainless Steel UNS-S31600

Belleville Spring Sealing Assembly: Nickel Alloy, coated on both sides with Polytetrafluoroethylene (PTFE) Tape

Screw: Brass UNS-C36000

Seat and Insert Assembly: Copper UNS-C11000 and Stainless Steel UNS-S30400

For Polyester Coated Sprinklers: Belleville Spring-Exposed

Ordering Information: (Also refer to the current Viking price list.)

Order Quick Response Fusible Element Upright and Pendent Sprinklers by first adding the appropriate suffix for the sprinkler finish and then the appropriate suffix for the temperature rating to the sprinkler base part number.

Finish Suffix: Brass = A, Chrome-Enloy® = F, White Polyester = M-/W, and Black Polyester = M-/B

Temperature Suffix: 165 °F (74 °C) = C, 205 °F (96 °C) = E, 280 °F (138 °C) = G

For example, sprinkler VK301 with a Brass finish and a 165 °F (74 °C) temperature rating = Part No. 12279AC

Available Finishes And Temperature Ratings:

Refer to Table 1.

Accessories: (Also refer to the "Sprinkler Accessories" section of the Viking data book.)

Sprinkler Wrenches:

- A. Standard Wrench: Part No. 10896W/B (available since 2000).
- B. Wrench for Recessed Pendent Sprinklers: Part No. 16036W/B* (available since 2011)
- C. Optional Protective Sprinkler Cap Remover/Escutcheon Installer Tool** Part No. 15915 (available since 2010)
- *A ½" ratchet is required (not available from Viking).
- **Allows use from the floor by attaching a length of 1" diameter CPVC tubing to the tool. Ideal for sprinkler cabinets. Refer to Bulletin F_051808.

Sprinkler Cabinets:

- A. Six-head capacity: Part No. 01724A (available since 1971)
- B. Twelve-head capacity: Part No. 01725A (available since 1971)

Viking Technical Data may be found on The Viking Corporation's Web site at http://www.vikinggroupinc.com. The Web site may include a more recent edition of this Technical Data Page.

Replaces page 47a-f, dated February 17, 2012. (Revised FM Approval Chart and Replaced Brand name with PTFE)

Sprinkler 47b June 21, 2012



TECHNICAL DATA

QUICK RESPONSE FUSIBLE ELEMENT UPRIGHT AND PENDENT SPRINKLERS VK301 AND VK303

The Viking Corporation, 210 N Industrial Park Drive, Hastings MI 49058

Telephone: 269-945-9501 Technical Services: 877-384-5464 Fax: 269-818-1680 Email: techsvcs@vikingcorp.com

4. INSTALLATION

Refer to appropriate NFPA Installation Standards.

5. OPERATION

During fire conditions, the heat-sensitive fusible element assembly disengages, releasing the seat and spring assemblies to open the waterway. Water flowing through the sprinkler orifice strikes the sprinkler deflector, forming a uniform spray pattern to extinguish or control the fire.

6. INSPECTIONS, TESTS AND MAINTENANCE

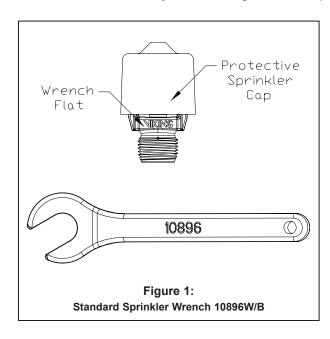
Refer to NFPA 25 for Inspection, Testing and Maintenance requirements.

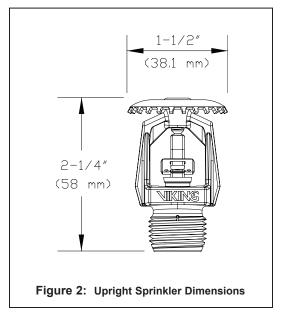
7. AVAILABILITY

Viking Quick Response Fusible Element Upright and Pendent Sprinklers are available through a network of domestic and international distributors. See The Viking Corporation web site for the closest distributor or contact The Viking Corporation.

8. GUARANTEE

For details of warranty, refer to Viking's current list price schedule or contact Viking directly.





June 21, 2012 Sprinkler 47c



TECHNICAL DATA

QUICK RESPONSE FUSIBLE ELEMENT UPRIGHT AND PENDENT SPRINKLERS VK301 AND VK303

The Viking Corporation, 210 N Industrial Park Drive, Hastings MI 49058

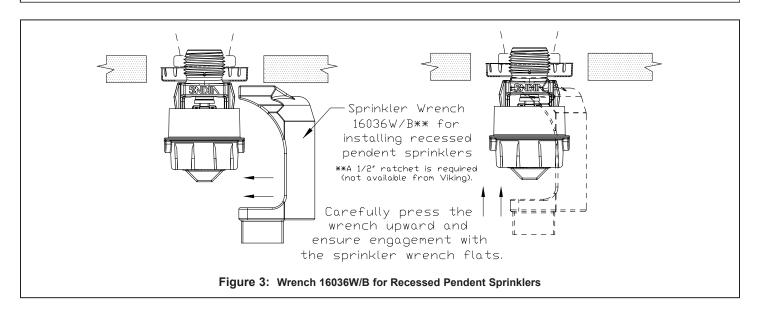
Telephone: 269-945-9501 Technical Services: 877-384-5464 Fax: 269-818-1680 Email: techsvcs@vikingcorp.com

TABLE 1: AVAILABLE SPRINKLER TEMPERATURE RATINGS AND FINISHES								
Sprinkler Temperature Classification	Sprinkler Nominal Temperature Rating¹	Maximum Ambient Ceiling Temperature ²	Frame Paint Color					
Ordinary	165 °F (74 °C)	100 °F (38 °C)	None					
Intermediate	205 °F (96 °C)	150 °F (65 °C)	White					
High	280 °F (138 °C)	225 °F (107 °C)	Blue					

Sprinkler Finishes: Brass, Chrome-Enloy®, White Polyester³, and Black Polyester³

Footnotes

- ¹ Decorative sprinklers may not be color coded. The temperature rating is stamped on the deflector.
- ² Based on NFPA-13. Other limits may apply, depending on fire loading, sprinkler location, and other requirements of the Authority Having Jurisdiction. Refer to specific installation standards.
- ³ For automatic sprinklers, the coatings indicated are applied to the exposed exterior surfaces only. Note that the spring is exposed on sprinklers with Polyester and PTFE coatings. For PTFE coated open sprinklers only, the waterway is coated.



Sprinkler 47d June 21, 2012



TECHNICAL DATA

QUICK RESPONSE FUSIBLE ELEMENT UPRIGHT AND PENDENT SPRINKLERS VK301 AND VK303

The Viking Corporation, 210 N Industrial Park Drive, Hastings MI 49058

Telephone: 269-945-9501 Technical Services: 877-384-5464 Fax: 269-818-1680 Email: techsvcs@vikingcorp.com

	Approval Chart 1 (UL) Quick Response Fusible Element Upright and Pendent Sprinklers Maximum 175 PSI (12 Bar) WWP												
Base Part SIN		Sprinkler Style	Thread Size			Nominal K-Factor		Overall Length		Listings and Approvals ³ (Refer also to Design Criteria below.)			
Number		Style	NPT	В	SP	U.S.	metric ²	Inches	mm	cULus⁴	NYC	VdS	
12279	VK301	Upright	1/2"	15 mm		5.6	80.6	2-1/4	58	A1	See Footnote 5.		
12275	VK303	Pendent	1/2"	15 mm		5.6	80.6	2-1/4	58	B1Y, A1Z	See Footnote 5.		
A - 165 °F (7	Approved Temperature Ratings A - 165 °F (74 °C), 205 °F (96 °C), 280 °F (138 °C) B - 165 °F (74 °C) and 205 °F (96 °C)					Approved Finishes 1 - Brass, Chrome-Enloy®, White Polyester6, and Black Polyester6				Approved Escutcheons Y - Installed with standard surface-mounted escutcheons or the Viking Microfast® Model F-1 Adjustable Escutcheon, or recessed with the Viking Micromatic® Model E-1 or E-2 Recessed Escutcheon Z - Installed with standard surface-mounted escutcheons or the Viking Microfast® Model F-1 Adjustable Escutcheon			

Footnotes

- ¹ Base part number shown. For complete part number, refer to Viking's current price schedule.
- ² Metric K-factor measurement shown is when pressure is measured in Bar. When pressure is measured in kPa, divide the metric K-factor shown by 10.0.
- ³ This table shows the listings and approvals available at the time of printing. Other approvals may be in process.
- ⁴ Listed by Underwriters Laboratories Inc. for use in the U.S. and Canada.
- ⁵ Meets New York City requirements, effective July 1, 2008.
- ⁶ Other colors are available on request with the same Listings and Approvals as the standard colors.

DESIGN CRITERIA - UL

(Also refer to Approval Chart 1 above.)

cULus Listing Requirements:

Quick Response Fusible Element Upright and Pendent Sprinklers are cULus Listed as indicated in the Approval Chart for installation in accordance with the latest edition of NFPA 13 for standard spray sprinklers.

- Designed for use in Light and Ordinary Hazard occupancies.
- Protection areas and maximum spacing shall be in accordance with the tables provided in NFPA 13. Maximum spacing allowed is 15 ft. (4.6 m).
- · Minimum spacing allowed is 6 ft. (1.8 m) unless baffles are installed in accordance with NFPA 13.
- Minimum distance from walls is 4 in. (102 mm).
- Maximum distance from walls shall be no more than one-half of the allowable distance between sprinklers. The distance shall be measured perpendicular to the wall.
- The sprinkler installation rules contained in NFPA 13 for standard spray upright and pendent sprinklers must be followed.

IMPORTANT: Always refer to Bulletin Form No. F_091699 - Care and Handling of Sprinklers. Also refer to page QR1-3 for general care, installation, and maintenance information. Viking sprinklers are to be installed in accordance with the latest edition of Viking technical data, the appropriate standards of NFPA, LPCB, APSAD, VdS or other similar organizations, and also with the provisions of governmental codes, ordinances, and standards, whenever applicable.

June 21, 2012 Sprinkler 47e



TECHNICAL DATA

QUICK RESPONSE FUSIBLE ELEMENT UPRIGHT AND PENDENT SPRINKLERS VK301 AND VK303

The Viking Corporation, 210 N Industrial Park Drive, Hastings MI 49058

Telephone: 269-945-9501 Technical Services: 877-384-5464 Fax: 269-818-1680 Email: techsvcs@vikingcorp.com

						Chart	, ,		Temperature KEY	
Quick Response Fusible Element Upright and Pendent Sprinklers Maximum 175 PSI (12 Bar) WWP										
Base Part Number¹ SIN	Sprinkler	Thre	ad Size	Nominal K-Factor		Overall Length		FM Approvals ³		
	3114	Style	NPT	BSP	U.S.	metric ²	Inches	mm	(Refer also to Design Criteria below.)	
12279	VK301	Upright	1/2"	15 mm	5.6	80.6	2-1/4	58	A1	
12275	VK303	Pendent	1/2"	15 mm	5.6	80.6	2-1/4	58	A1X	
Approved Temperature Ratings A - 165 °F (74 °C), 205 °F (96 °C), and 280 °F (138 °C) Approved Finishes 1 - Brass, Chrome-Enloy®, White Polyester4, and Black Polyester4					Approved Escutcheons X - Installed with standard surface-mounted escutcheons or recessed with the Viking Micromatic® Model E-1 or E-2 Recessed Escutcheon					

Footnotes

- ¹ Base part number shown. For complete part number, refer to Viking's current price schedule.
- ² Metric K-factor measurement shown is when pressure is measured in Bar. When pressure is measured in kPa, divide the metric K-factor shown by 10.0.
- ³ This table shows the FM Approvals available at the time of printing. Other approvals may be in process.
- ⁴ Other colors are available on request with the same Approvals as the standard colors.

DESIGN CRITERIA - FM

(Also refer to Approval Chart 2 above.)

FM Approval Requirements:

Sprinkers VK301 and VK303 are FM Approved as quick response **Non-Storage** upright and pendent sprinklers as indicated in the FM Approval Guide. For specific application and installation requirements, reference the latest applicable FM Loss Prevention Data Sheets (including Data Sheet 2-0). FM Global Loss Prevention Data Sheets contain guidelines relating to, but not limited to: minimum water supply requirements, hydraulic design, ceiling slope and obstructions, minimum and maximum allowable spacing, and deflector distance below the ceiling.

NOTE: The FM installation guidelines may differ from cULus and/or NFPA criteria.

IMPORTANT: Always refer to Bulletin Form No. F_091699 - Care and Handling of Sprinklers. Also refer to page QR1-3 for general care, installation, and maintenance information. Viking sprinklers are to be installed in accordance with the latest edition of Viking technical data, the appropriate standards of NFPA, FM Global, LPCB, APSAD, VdS or other similar organizations, and also with the provisions of governmental codes, ordinances, and standards, whenever applicable.

Sprinkler 47f June 21, 2012



TECHNICAL DATA

QUICK RESPONSE FUSIBLE ELEMENT UPRIGHT AND PENDENT SPRINKLERS VK301 AND VK303

The Viking Corporation, 210 N Industrial Park Drive, Hastings MI 49058
Telephone: 269-945-9501 Technical Services: 877-384-5464 Fax: 269-818-1680 Email: techsvcs@vikingcorp.com

