Replaces page 11a-j, dated July 12, 2012. (Revised approval charts.)

Viking Technical Data may be found on

The Viking Corporation's Web site at

http://www.vikinggroupinc.com.

The Web site may include a more recent

edition of this Technical Data Page.

KING

MICROMATIC[®] AND MicromaticHP[®] STANDARD RESPONSE PENDENT SPRINKLERS

The Viking Corporation, 210 N Industrial Park Drive, Hastings MI 49058 Telephone: 269-945-9501 Technical Services: 877-384-5464 Fax: 269-818-1680 Email: techsvcs@vikingcorp.com

TECHNICAL DATA

1. DESCRIPTION

August 7, 2012

Viking Micromatic[®] and MicromaticHP[®] Standard Response Pendent Sprinklers are small, thermosensitive, glass-bulb spray sprinklers available in several different finishes, temperature ratings, and K-Factors to meet design requirements. The special Polyester and Polytetrafluoroethylene (PTFE) coatings can be used in decorative applications where colors are desired. In addition, these coatings have been investigated for installation in corrosive atmospheres and are cULus listed as corrosion resistant as indicated in the Approval Chart. (Note: FM Global has no approval classification for PTFE and Polyester coatings as corrosion resistant.)

Viking standard response sprinklers may be ordered and/or used as open sprinklers (glass bulb and pip cap assembly removed) on deluge systems. Refer to Ordering Instructions on page 11b.

2. LISTINGS AND APPROVALS

- ငေပြား cULus Listed: Category VNIV
 - **FM Approved:** Classes 2001, 2002, 2015, 2017, 2043
 - NYC Approved: MEA 89-92-E, Volume 12
 - ABS Certified: Certificate 04-HS407984A-PDA
- VdS **Approved:** Certificate G4040096, G4040098, G4060058, G4060059, G4980001, G4980002, G4980005, and G4980007
 - LPC Approved: Ref. No. 096e/06 and 167a/04
- CE Certified: Standard EN 12259-1, EC-certificate of conformity 0786-CPD-40181, 0832-CPD-2001, and 0832-CPD-2003
- MED Certified: Standard EN 12259-1, EC-certificate of conformity 0832-MED-1003 and 0832-MED-1008, and RINA Certificate No. MED497705C5
- NOTE: Other International approval certificates are available upon request.

Refer to Approval Charts 1-3 and Design Criteria on pages 11d-f for cULus Listing requirements, and refer to Approval Charts 4-5 and Design Criteria on pages 11g-h for FM Approval requirements that must be followed.

3. TECHNICAL DATA

Specifications:

Available since 1997.

Minimum Operating Pressure: 7 psi (0.5 bar)†

Maximum Working Pressure: Sprinklers VK023 and VK122 are rated for use with water working pressures ranging from the minimum 7 psi (0.5 bar) up to 250 psi (17 bar) for high-pressure systems. High-pressure (HP) sprinklers can be identified by locating "250" stamped on the deflector. All other Part Nos. not mentioned above are rated to a maximum 175 psi (12 bar) wwp.

Factory tested hydrostatically to 500 psi (34.5 bar)

Thread size: Refer to the Approval Charts

Nominal K-Factor: Refer to the Approval Charts

Glass-bulb fluid temperature rated to -65 °F (-55 °C)

Overall Length: Refer to the Approval Charts

+ cULus Listing, FM Approval, and NFPA 13 installs require a minimum of 7 psi (0.5 bar). The minimum operating pressure for LPCB and CE Approvals ONLY is 5 psi (0.35 bar).

Material Standards:

Frame Casting: Brass UNS-C84400 or QM Brass for Sprinkler 10139. Brass UNS-C84400 for all other sprinklers. Deflector: Phosphor Bronze UNS-C51000⁺⁺ or Copper UNS-C19500 for Sprinklers 10139, 10142, 10170, 10173, and 10223. Brass UNS-C26000 for all other Sprinklers.

Bushing (for Sprinklers 09994, 10189, 10221, and 10222): Brass UNS-C36000







MICROMATIC® AND MicromaticHP® STANDARD RESPONSE PENDENT SPRINKLERS

The Viking Corporation, 210 N Industrial Park Drive, Hastings MI 49058

Telephone: 269-945-9501 Technical Services: 877-384-5464 Fax: 269-818-1680 Email: techsvcs@vikingcorp.com

Bulb: Glass, nominal 5 mm diameter

Belleville Spring Sealing Assembly: Nickel Alloy, coated on both sides with PTFE Tape

Screw: Brass UNS-C36000

Pip Cap for Sprinklers 09994: Brass UNS-C31400 or UNS-C31600

Pip Cap and Insert Assembly for all other Sprinklers: Copper UNS-C11000 and Stainless Steel UNS-S30400

Pip Cap Attachment (for Sprinklers 10189 and 10221): Brass UNS-C36000

For PTFE Coated Sprinklers: Belleville Spring-Exposed, Screw-Nickel Plated, Pip Cap-PTFE Coated

For Polyester Coated Sprinklers: Belleville Spring-Exposed

††Not for FM Approval.

Ordering Information: (Also refer to the current Viking price list.)

Order Micromatic[®] and MicromaticHP[®] Standard Response Pendent Sprinklers by first adding the appropriate suffix for the sprinkler finish and then the appropriate suffix for the temperature rating to the sprinkler base part number.

Finish Suffix: Brass = A, Chrome-Enloy[®] = F, White Polyester = M-/W, Black Polyester = M-/B, Black PTFE = N, Wax Coated = C, Wax Over Polyester = V-/W

Temperature Suffix: 135 °F (57 °C) = A, 155 °F (68 °C) = B, 175 °F (79 °C) = D, 200 °F (93 °C) = E, 212 °F (100 °C) = M, 286 °F (141 °C) = G, 360 °F (182 °C) = H, 500 °F (260 °C) = L, OPEN = Z (PTFE only).

For example, sprinkler VK102 with a 1/2" thread, Brass finish and a 155 °F (68 °C) temperature rating = Part No. 10139AB

Available Finishes And Temperature Ratings: Refer to Table 1.

Accessories: (Also refer to the "Sprinkler Accessories" section of the Viking data book.)

Sprinkler Wrenches:

- A. Standard Wrench: Part No. 10896W/B (available since 2000).
- B. Wrench for Recessed Pendent Sprinklers: Part No. 16036W/B* (available since 2011)
- C. Optional Protective Sprinkler Cap Remover/Escutcheon Installer Tool** Part No. 15915 (available since 2010.)
- D. Wrench for Wax Coated Sprinklers: Part No. 13577W/B* (available since 2006)

*A 1/2" ratchet is required (not available from Viking).

**Allows use from the floor by attaching a length of 1" diameter CPVC tubing to the tool. Ideal for sprinkler cabinets. Refer to Bulletin F_051808.

Sprinkler Cabinets:

A. Six-head capacity: Part No. 01724A (available since 1971)

B. Twelve-head capacity: Part No. 01725A (available since 1971)

4. INSTALLATION

Refer to appropriate NFPA Installation Standards.

5. OPERATION

During fire conditions, the heat-sensitive liquid in the glass bulb expands, causing the glass to shatter, releasing the pip cap and sealing spring assembly. Water flowing through the sprinkler orifice strikes the sprinkler deflector, forming a uniform spray pattern to extinguish or control the fire.

6. INSPECTIONS, TESTS AND MAINTENANCE

Refer to NFPA 25 for Inspection, Testing and Maintenance requirements.

7. AVAILABILITY

The Viking Micromatic[®] and MicromaticHP[®] Standard Response Pendent Sprinklers are available through a network of domestic and international distributors. See The Viking Corporation web site for the closest distributor or contact The Viking Corporation.

8. GUARANTEE

For details of warranty, refer to Viking's current list price schedule or contact Viking directly.



MICROMATIC[®] AND MicromaticHP[®] STANDARD RESPONSE PENDENT SPRINKLERS

The Viking Corporation, 210 N Industrial Park Drive, Hastings MI 49058 Telephone: 269-945-9501 Technical Services: 877-384-5464 Fax: 269-818-1680 Email: techsvcs@vikingcorp.com

TABLE 1: AVAILABLE SPRINKLER TEMPERATURE RATINGS AND FINISHES									
Sprinkler Temperature Classification	Sprinkler Nominal Temperature Rating ¹	Maximum Ambient Ceiling Temperature ²	Bulb Color						
Ordinary	135 °F (57 °C)	100 °F (38 °C)	Orange						
Ordinary	155 °F (68 °C)	100 °F (38 °C)	Red						
Intermediate	175 °F (79 °C)	150 °F (65 °C)	Yellow						
Intermediate	200 °F (93 °C)	150 °F (65 °C)	Green						
Intermediate	212 °F (100 °C)	150 °F (65 °C)	Green						
High	286 °F (141 °C)	225 °F (107 °C)	Blue						
Extra High	360 °F (182 °C)	300 °F (149 °C)	Mauve						
Ultra High ³	500 °F (260 °C)	465 °F (240 °C)	Black						

Sprinkler Finishes: Brass, Chrome-Enloy®, White Polyester, Black Polyester, and Black PTFE

Corrosion-Resistant Coatings⁴: White Polyester, Black Polyester, and Black PTFE in all temperature ratings. Wax-Coated Brass and Wax over Polyester⁵ for sprinklers with the following temperature ratings:

 135 °F (57 °C) Off-White Wax
 155 °F (68 °C) Lt. Brown Wax
 175 °F (79 °C) Brown Wax
 200 °F (93 °C) Brown Wax

 212 °F (100 °C) Dk. Brown Wax⁶
 286 °F (141 °C) Dk. Brown Wax⁶

Footnotes

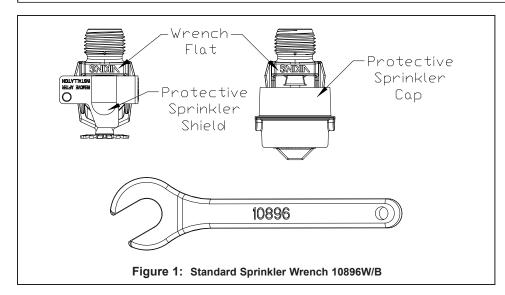
¹ The sprinkler temperature rating is stamped on the deflector.

² Based on NFPA-13. Other limits may apply, depending on fire loading, sprinkler location, and other requirements of the Authority Having Jurisdiction. Refer to specific installation standards.

- ³ Sprinklers of Ultra-High temperature rating are intended for use inside ovens, dryers, or similar enclosures with normal operating temperatures above 300 °F (149 °C). Where the ambient temperature around the Ultra-High temperature rated sprinkler is significantly reduced below 300 °F (149 °C), response time may be severely retarded.
- ⁴ The corrosion-resistant coatings have passed the standard corrosion test required by the approving agencies indicated in the Approval Charts. These tests cannot and do not represent all possible corrosive environments. Prior to installation, verify through the end-user that the coatings are compatible with or suitable for the proposed environment. For automatic sprinklers, the coatings indicated are applied to the exposed exterior surfaces only. Note that the spring is exposed on sprinklers with Polyester and PTFE coatings. For PTFE coated open sprinklers only, the waterway is coated.

⁵ Wax Over Polyester is unavailable for Sprinklers VK023 and VK122.

⁶ Wax melting point is 170 °F (76 °C) for 212 °F (100 °C) and 286 °F (141 °C) temperature rated sprinklers.





MICROMATIC[®] AND MicromaticHP[®] STANDARD RESPONSE PENDENT SPRINKLERS

The Viking Corporation, 210 N Industrial Park Drive, Hastings MI 49058

Telephone: 269-945-9501 Technical Services: 877-384-5464 Fax: 269-818-1680 Email: techsvcs@vikingcorp.com

Approval Chart 1 (UL) Micromatic [®] Standard Response Pendent Sprinklers Maximum 175 PSI (12 bar) WWP														
Sprinkler Base Part	SIN	Thre	ad Size	Nomina	K-Factor	Overall	Length	ength Listings and Approvals ³ (Refer also to Design Criteria on page 11f.)						
Number ¹		NPT	BSP	U.S.	metric ²	Inches	mm	cULus⁴	NYC ⁷	VdS	LPCB	CE	۲	
						Stand	ard Orific	e						
10139	VK102	1/2"	15 mm	5.6	80.6	2-3/16"	56	A1, B4, C5, D3	A1, B4, C5				E2 ^{14,15}	
10173 ¹²	VK102		15 mm	5.6	80.6	2-3/16"	56	A1, B4, C5, D3	A1, B4, C5	A2	A2, B4			
18020	VK102	1/2"	15 mm	5.6	80.6	2-3/16"	56	A1, B4, C5, D3	A1, B4, C5	A2	A2, B4	E2 ¹³	E2 ^{14,15}	
						Larg	e Orifice							
10223	VK202	1/2"	15 mm	8.0	115.2	2-3/8"	60	A1, B4, C5, D3	A1, B4, C5	A2				
10142	VK202	3/4"	20 mm	8.0	115.2	2-5/16"	59	A1, B4, C5, D3	A1, B4, C5	A2	A2	E3 ¹³	E3 ¹⁴	
10170	VK202		20 mm	8.0	115.2	2-3/8"	60	A1, B4, C5		A2	A2	E3 ¹³	E314	
						Smal	I Orifice ¹	D						
1022111	VK003	1/2"	15 mm	2.8	40.3	2-3/16"	56	A1, B4, C5	See Footnote 8.					
1018911,12	VK003		15 mm	2.8	40.3	2-3/16"	56	A1, B4, C5						
1022211	VK004	1/2"	15 mm	4.2	57	2-1/4"	58	A1, B4, C5	See Footnote 8.					
Δ - 135 °E (5	-	-	-	ture Ratii	-	°C) 286 °E	1 - Bras	Chrome-Enlov®	Approved Fi		lack Polyes	ster ^{5,6} a	nd Blac	
 A - 135 °F (57 °C), 155 °F (68 °C), 175 °F (79 °C), 200 °F (93 °C), 286 °F (141 °C), and 360 °F (182 °C) B - 135 °F (57 °C), 155 °F (68 °C), 175 °F (79 °C), and 200 °F (93 °C) C - 286 °F (141 °C) D - 500 °F (260 °C)⁹ E - 155 °F (68 °C), 175 °F (79 °C), 200 °F (93 °C), 286 °F (141 °C), and 360 °F (182 °C) C - 286 °F														
						Fo	otnotes							
¹ Base part i	number is	shown	. For com	plete part i	number, refe	r to Viking's	s current p	price schedule.						
² Metric K-fac	ctor showr	n is for u	se when p	ressure is	measured in	bar. When p	oressure is	measured in kPa,	divide the metri	c K-facto	or shown by	/ 10.0.		
		•				•	•	ck with the manufa	cturer for any a	addition	al approval	s.		
⁴ Listed by L				nc. for use	in the U.S.	and Canada	a.							
⁵ cULus List														
			•		0			ne standard colors.						
⁷ Accepted f		•			-	, MEA Num	ber 89-92	2-E, Vol. 12.						
8 Meets Nev	v York Cit	• •	ements, e		ly 1, 2008.									

⁹ Sprinklers of Ultra-High temperature rating are intended for use inside ovens, dryers, or similar enclosures with normal operating temperatures above 300 °F (149 °C). Where the ambient temperature around the Ultra-High temperature rated sprinkler is significantly reduced below 300 °F (149 °C), the response time of the Ultra-High temperature rated sprinkler may be severely retarded.

¹⁰Listings and Approvals limited to Light Hazard Occupancies where allowed by the installation standards being applied, with hydraulically calculated wet systems only. **Exception:** 4.2K sprinklers may be installed on hydraulically calculated dry pipe systems where piping is corrosion resistant or internally galvanized.

¹¹The sprinkler orifice is bushed.

¹²Sprinklers 10173 and 10189 are available on special order.

¹³ **(** Certified, Standard EN 12259-1, EC-certificate of conformity 0832-CPD-2001 and 0832-CPD-2003.

¹⁴ 🕲 MED Certified, Standard EN 12259-1, EC-certificate of conformity 0832-MED-1003 and 0832-MED-1008.

¹⁵ Ø MED Certified, RINA Certificate No. MED497705C5.



MICROMATIC® AND MicromaticHP[®] STANDARD RESPONSE PENDENT **SPRINKLERS**

The Viking Corporation, 210 N Industrial Park Drive, Hastings MI 49058

Telephone: 269-945-9501 Technical Services: 877-384-5464 Fax: 269-818-1680 Email: techsvcs@vikingcorp.com

			М	icromatic	Approva ® Standard Maximum 1 [*]	Response	Pende	nt Sprink	lers	A1X4	Temperature Finish Escutcheon (ii	KEY	
Sprinkler Base Part SIN Thread		ad Size	Nomina	Overall L	ength	(F	Listings and Approvals ³ (Refer also to Design Criteria on page 11f.)						
Number ¹	_	NPT	BSP	U.S.	metric ²	Inches	mm	cULus⁴	NYC ⁷	VdS	LPCB		۲
			Installed w	ith the Viki	ng Micromat	ic® Model E	-1 or E-2	2 Recessed	d Escutcheo	n			
10139	VK102	1/2"	15 mm	5.6	80.6	2-3/16"	56	A1	A1				
10173 ¹¹	VK102		15 mm	5.6	80.6	2-3/16"	56	A1			A2		
18020	VK102	1/2"	15 mm	5.6	80.6	2-3/16"	56	A1	A1	A2	A2	B2	
10223	VK202	1/2"	15 mm	8.0	115.2	2-3/8"	60	A1	A1	A2			
10142	VK202	3/4"	20 mm	8.0	115.2	2-5/16"	59	A1	A1	A2	A2	B2	
10170	VK202		20 mm	8.0	115.2	2-3/8"	60	A1		A2	A2	B2	
10221 ^{9,10}	VK003	1/2"	15 mm	2.8	40.3	2-3/16"	56	A1	A1				
10222 ^{9,10}	VK004	1/2"	15 mm	4.2	57	2-1/4"	58	A1	A1				
			Installe	d with the	Viking Micro	fast [®] Mode	F-1 Adj	ustable Es	cutcheon				
10139	VK102	1/2"	15 mm	5.6	80.6	2-3/16"	56	A1	A1				
18020	VK102	1/2"	15 mm	5.6	80.6	2-3/16"	56	A1	A1	C2	A2		
10223	VK202	1/2"	15 mm	8.0	115.2	2-3/8"	60	A1	A1	C2			
10221 ^{9,10}	VK003	1/2"	15 mm	2.8	40.3	2-3/16"	56	A1	A1				
	Approved Temperature Ratings							A	pproved Fin	ishes			

A - 135 °F (57 °C), 155 °F (68 °C), 175 °F (79 °C), and 200 °F (93 °C) B - 155 °F (68 °C), 175 °F (79 °C), and 200 °F (93 °C) C - 286 °F (141 °C)

1 - Brass, Chrome-Enlov®, White Polyester^{5,6}, Black Polyester^{5,6}, and Black PTFE⁵ 2 - Brass, Chrome-Enloy®, White Polyester6, and Black Polyester6

Footnotes

¹Base part number is shown. For complete part number, refer to Viking's current price schedule.

² Metric K-factor measurement shown is when pressure is measured in Bar. When pressure is measured in kPa, divide the metric K-factor shown by 10.0.

³This table shows the listings and approvals available at the time of printing. Check with the manufacturer for any additional approvals.

⁴Listed by Underwriters Laboratories Inc. for use in the U.S. and Canada.

⁵ cULus Listed as corrosion resistant.

⁶ Other colors are available on request with the same Listings and Approvals as the standard colors.

⁷ Accepted for use, City of New York Department of Buildings, MEA Number 89-92-E, Vol. 12.

⁸ Listings and Approvals limited to Light Hazard Occupancies where allowed by the installation standards being applied, with hydraulically calculated wet systems only. Exception: 4.2K sprinklers may be installed on hydraulically calculated dry pipe systems where piping is corrosion resistant or internally galvanized.

⁹ The sprinkler orifice is bushed.

¹⁰Sprinkler 10173 is available on special order.

¹¹ C Certified, Standard EN 12259-1, EC-certificate of conformity 0786-CPD-40181, 0832-CPD-2001, and 0832-CPD-2003.



MICROMATIC® AND MicromaticHP® STANDARD RESPONSE PENDENT SPRINKLERS

The Viking Corporation, 210 N Industrial Park Drive, Hastings MI 49058

Telephone: 269-945-9501 Technical Services: 877-384-5464 Fax: 269-818-1680 Email: techsvcs@vikingcorp.com

Approval Chart 3 (UL) MicromaticHP® Standard Response Pendent Sprinklers (High Pressure) Maximum 250 PSI (17 bar) WWP														
Sprinkler Base Part	SIN	Thread Size		Nominal K-Factor		Overall I	.ength	Listings and Approvals ³ (Refer also to Design Criteria below.)						
Number ¹		NPT	BSP	U.S. metric ²		Inches	mm	cULus⁴	NYC	VdS	LPCB	Œ	۲	
					Sta	ndard Orif	се							
09992	VK122	1/2"	15 mm	5.6	80.6	2-1/4"	58	A1, D2	See Footnote 5.					
					S	mall Orifice	7				,			
09994 ^{8,9}	VK023	1/2"	15 mm	2.8	40.3	2-1/4"	58	A1	See Footnote 5.					
		lı	nstalled w	ith the Vi	king Microma	tic [®] Model	E-1 or E-	2 Recessed	Escutcheon					
09992	VK122	1/2"	15 mm	5.6	80.6	2-1/4"	58	C1	See Footnote 5.					
09994 ^{8,9}	VK023	1/2"	15 mm	2.8	40.3	2-1/4"	58	C1	See Footnote 5.					
			Installe	d with th	e Viking Micro	ofast [®] Mode	el F-1 Adj	ustable Esc	utcheon					
09992	VK122	1/2"	15 mm	5.6	80.6	2-1/4"	58	B1	See Footnote 5.					
09994 ^{8,9}	VK023	1/2"	15 mm	2.8	40.3	2-1/4"	58	B1	See Footnote 5.					
Approved Temperature Ratings A - 135 °F (57 °C), 155 °F (68 °C), 175 °F (79 °C), 200 °F (93 °C), 286 °F (141 °C), and 360 °F (182 °C) Approved Finishes B - 135 °F (57 °C), 155 °F (68 °C), 175 °F (79 °C), 200 °F (93 °C), and 286 °F (141 °C) 1 - Brass, Chrome-Enloy®, White Polyester ^{6,7} , Black Polyester ^{6,7} , and Black PTFE ⁶ C - 135 °F (57 °C), 155 °F (68 °C), 175 °F (79 °C), and 200 °F (93 °C) D - 500 °F (260 °C) ¹⁰ 2 - Brass and Chrome-Enloy® Metric K-factor shown is for use when pressure is measured in bar. When pressure is measured in kPa, divide the metric K-factor shown by 10.0. 3 This table shows the listings and approvals available at the time of printing. Check with the manufacturer for any additional approvals. 4 Listed by Underwriters Laboratories Inc. for use in the U.S. and Canada. 6 Wetes New York City requirements, effective July 1, 2008. ° ULus Listed as corrosion resistant. 7 Other colors are available on request with the same Listings and Approvals as the standard colors. * Listings and Approvals limited to Light Hazard Occupancies where allowed by the installation standards being applied, with hydraulically calculated wet systems only. * The sprinkler orifice is bushed.														
the response	the response time of the Ultra-High temperature rated sprinkler may be severely retarded.													
DESIGN CRITERIA - UL (Also refer to Approval Charts 1-3 on pages 11d-f.)														
cULus Listing Micromatic [®] a the latest editi	nd Microma on of NFPA	ticHP [®] S 13 for st	andard spr	ay sprinkl	ers.									
instal	lation stand	ards bein	g applied,	with hydra	Hazard occup ulically calcula prosion resista	ated wet syst	ems only.	Exception: 4						

• The sprinkler installation rules contained in NFPA 13 for standard spray pendent sprinklers must be followed.

IMPORTANT: Always refer to Bulletin Form No. F_091699 - Care and Handling of Sprinklers. Also refer to page SR1-3 for general care, installation, and maintenance information. Viking sprinklers are to be installed in accordance with the latest edition of Viking technical data, the appropriate standards of NFPA, LPCB, APSAD, VdS or other similar organizations, and also with the provisions of governmental codes, ordinances, and standards, whenever applicable.



MICROMATIC[®] AND MicromaticHP[®] STANDARD RESPONSE PENDENT SPRINKLERS

The Viking Corporation, 210 N Industrial Park Drive, Hastings MI 49058

Telephone: 269-945-9501 Technical Services: 877-384-5464 Fax: 269-818-1680 Email: techsvcs@vikingcorp.com

		М	icromatic [®]	Standard	al Char d Response 175 PSI (12	e Pen	dent S	Sprinkler	S Temperature KEY Finish A1X ← Escutcheon (if applicable)
Sprinkler Base	SIN	Thread Size		Nomina	Nominal K-Factor		Overall Length		FM Approvals ³
Part Number ¹	SIN	NPT	BSP	U.S.	metric ²	Inc	hes	mm	(Refer also to Design Criteria below.)
				Sta	andard Orifi	се			
10139	VK102	1/2"	15 mm	5.6	80.6	2-3	8/16"	56	A1 C3, E4, F1
10173 ⁸	VK102		15 mm	5.6	80.6	2-3	8/16"	56	A1, C3 E4, F1
18020	VK102	1/2"	15 mm	5.6	80.6	2-3	8/16"	56	A1 C3, E4, F1
				L	arge Orifice)			
10223	VK202	1/2"	15 mm	8.0	115.2	2-3	3/8"	60	B2, D3, F2
10142	VK202	3/4"	20 mm	8.0	115.2	2-5	5/16"	59	B2, D3, F2
10170	VK202		20 mm	8.0	115.2	2-:	3/8"	60	B2, D3, F2
				S	mall Orifice	4			
10221 ⁷	VK003	1/2"	15 mm	2.8	40.3	2-3	8/16"	56	D2
101897,8	VK003		15 mm	2.8	40.3	2-3	8/16"	56	D2
Approved Temperature Ratings Approved Finishes A - 135 °F (57 °C), 155 °F (68 °C), 175 °F (79 °C), 200 °F (93 °C), 212 °F (100 °C), 286 °F (141 °C), and 360 °F (182 °C) B - 135 °F (57 °C), 155 °F (68 °C), 175 °F (79 °C), 200 °F (93 °C), 286 °F (141 °C), and 360 °F (182 °C) 1 - Brass, Chrome-Enloy®, White Polyester ⁵ , and Black Poly ester ⁵ B - 135 °F (57 °C), 155 °F (68 °C), 175 °F (79 °C), 200 °F (93 °C), 286 °F (141 °C), and 360 °F (182 °C) 2 - Brass and Chrome-Enloy® C - 135 °F (57 °C), 155 °F (68 °C), 175 °F (79 °C), 200 °F (93 °C), and 212 °F (100 °C) 3 - Wax-Coated Brass (corrosion resistant) J - 135 °F (57 °C), 155 °F (68 °C), 175 °F (79 °C), and 200 °F (93 °C) E - 286 °F (141 °C) F - 500 °F (260 °C) ⁶ F (100 °C)									
 ³ This table shows th ⁴ FM Approved as s plicable FM Loss F ⁵ Other colors are av 	own is for use ne listings an tandard resp Prevention Da vailable on re	when press d approvals onse Non-St ata Sheets (i equest with th	ure is measu available at t corage penden ncluding Dat ne same App	refer to Viki ured in bar. the time of ent sprinkle a Sheet 2-0 provals as th	When press printing. Che ers. For spec)). ne standard o	ure is ck with ific app colors.	measu h the m plicatior	red in kPa, anufacture n and insta	divide the metric K-factor shown by 10.0. In for any additional approvals. Ilation requirements, reference the latest a es with normal operating temperatures abo

⁷ The sprinkler orifice is bushed.

⁸ Sprinklers 10173 and 10189 are available on special order.



MICROMATIC[®] AND MicromaticHP[®] STANDARD RESPONSE PENDENT SPRINKLERS

The Viking Corporation, 210 N Industrial Park Drive, Hastings MI 49058 Telephone: 269-945-9501 Technical Services: 877-384-5464 Fax: 269-818-1680 Email: techsvcs@vikingcorp.com

Approval Chart 5 (FM) Micromatic [®] Standard Response Recessed Pendent Sprinklers Maximum 175 PSI (12 bar) WWP											
Sprinkler Base	SIN		ad Size		I K-Factor		II Length	FM Approvals ³			
Part Number ¹		NPT	BSP	U.S.	metric ²	Inche	s mm	(Refer also to Design Criteria on page 11i.)			
Installed with the Viking Micromatic [®] Model E-1 or E-2 Recessed Escutcheon											
10139	VK102	1/2"	15 mm	5.6	80.6	2-3/16	56	C1			
10173 ⁷	VK102		15 mm	5.6	80.6	2-3/16	56	C1			
18020	VK102	1/2"	15 mm	5.6	80.6	2-3/16	56	C1			
10223	VK202	1/2"	15 mm	8.0	115.2	2-3/8'	' 60	B2			
10142	VK202	3/4"	20 mm	8.0	115.2	2-5/16	59	B2			
10170	VK202		20 mm	8.0	115.2	2-3/8'	' 60	B2			
10221 ⁶	VK003	1/2"	15 mm	2.8	40.3	2-3/16	56	A34			
A - 135 °F (57 °C), 1 B - 135 °F (57 °C), C - 155 °F (68 °C),	55 °F (68 °C 155 °F (68 °	c), 175 °F (°C), 175 °	F (79 °C), a	100 °C)		Approved Finishes nrome-Enloy [®] , White Polyester⁵, and Black Polyester d Chrome-Enloy [®]					

Footnotes

¹ Base part number is shown. For complete part number, refer to Viking's current price schedule.

² Metric K-factor measurement shown is when pressure is measured in Bar. When pressure is measured in kPa, divide the metric K-factor shown by 10.0.

³ This table shows the listings and approvals available at the time of printing. Check with the manufacturer for any additional approvals.

- ⁴ FM Approved as standard response pendent **Non-Storage** sprinklers. For specific application and installation requirements, reference the latest applicable FM Loss Prevention Data Sheets (including Data Sheet 2-0).
- ⁵ Other colors are available on request with the same Listings and Approvals as the standard colors.

⁶ The sprinkler orifice is bushed.

⁷ Sprinkler 10173 is available on special order.

DESIGN CRITERIA - FM

(Also refer to Approval Charts 4 and 5 on pages 11g-h.)

FM Approval Requirements:

The sprinklers indicated in Approval Charts 4 and 5 are FM Approved as standard response **Non-Storage** pendent sprinklers as indicated in the FM Approval Guide. For specific application and installation requirements, reference the latest applicable FM Loss Prevention Data Sheets (including Data Sheet 2-0). FM Global Loss Prevention Data Sheets contain guidelines relating to, but not limited to: minimum water supply requirements, hydraulic design, ceiling slope and obstructions, minimum and maximum allowable spacing, and deflector distance below the ceiling.

NOTE: The FM installation guidelines may differ from cULus and/or NFPA criteria.

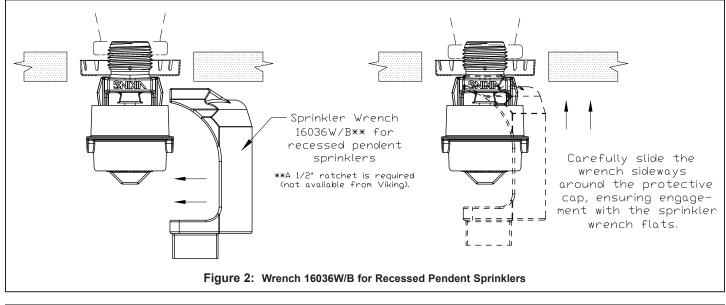
IMPORTANT: Always refer to Bulletin Form No. F_091699 - Care and Handling of Sprinklers. Also refer to page SR1-3 for general care, installation, and maintenance information. Viking sprinklers are to be installed in accordance with the latest edition of Viking technical data, the appropriate standards of NFPA, FM Global, LPCB, APSAD, VdS or other similar organizations, and also with the provisions of governmental codes, ordinances, and standards, whenever applicable.

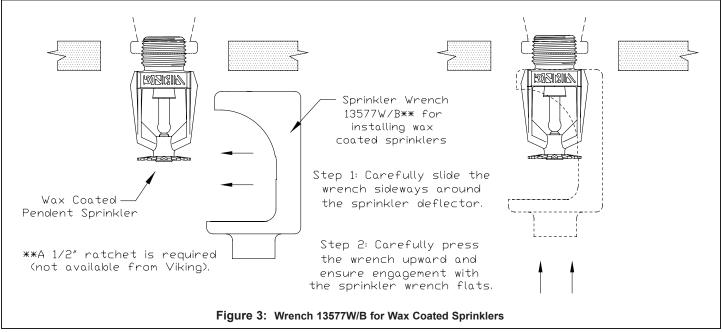
```
August 7, 2012
```



MICROMATIC[®] AND MicromaticHP[®] STANDARD RESPONSE PENDENT SPRINKLERS

The Viking Corporation, 210 N Industrial Park Drive, Hastings MI 49058 Telephone: 269-945-9501 Technical Services: 877-384-5464 Fax: 269-818-1680 Email: techsvcs@vikingcorp.com

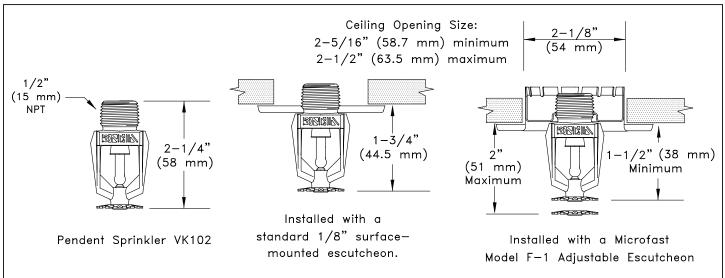




Sprinkler 11j

MICROMATIC® AND MicromaticHP® STANDARD RESPONSE PENDENT SPRINKLERS

The Viking Corporation, 210 N Industrial Park Drive, Hastings MI 49058 Telephone: 269-945-9501 Technical Services: 877-384-5464 Fax: 269-818-1680 Email: techsvcs@vikingcorp.com



TECHNICAL DATA

Figure 4: Sprinkler Dimensions with a Standard Escutcheon and the Model F-1 Adjustable Escutcheon

